
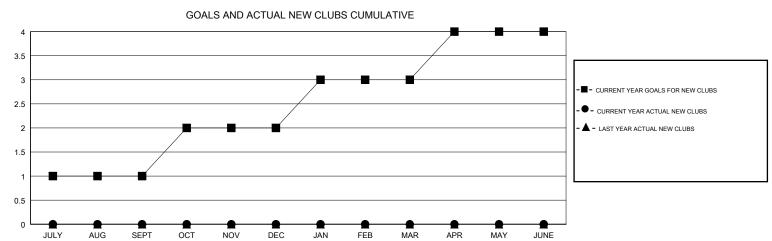


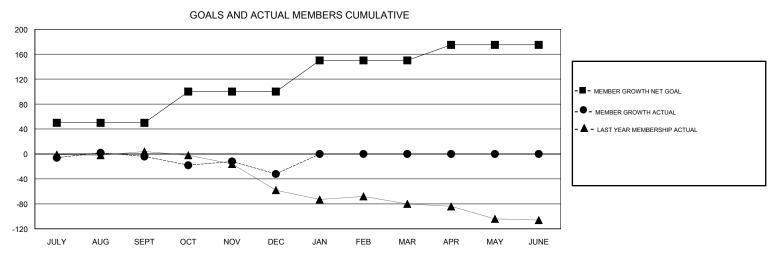
MONTHLY MEMBERSHIP PROGRESS REPORT

District 2 S1

Results as of: 12/31/2018







DROPPED CLUBS: 3		28 CLUBS OF 49 ADDED 1 OR MORE NEW MEMBERS	GENDER DISTRIBUTION MALE 1,194 (74.39%) FEMALE 411 (25.61%)	
DROPPED MEMBERS			Women Percentage Fiscal Year	r Goal: 29%
DECEASED	8	CLICK HERE FOR CUMULATIVE MEMBERSHIP DATA	TOTAL FAMILY UNIT MEMBERS 196	
CLUB CANCELLED	18		FAMILY MEMBERS PAYING HALF 100	
OTHER	93			
TOTAL	119			